# The Agile Experience Tour

CUBE

R

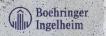
- Workbook for participants -



## Design the ideal EFSPI home page

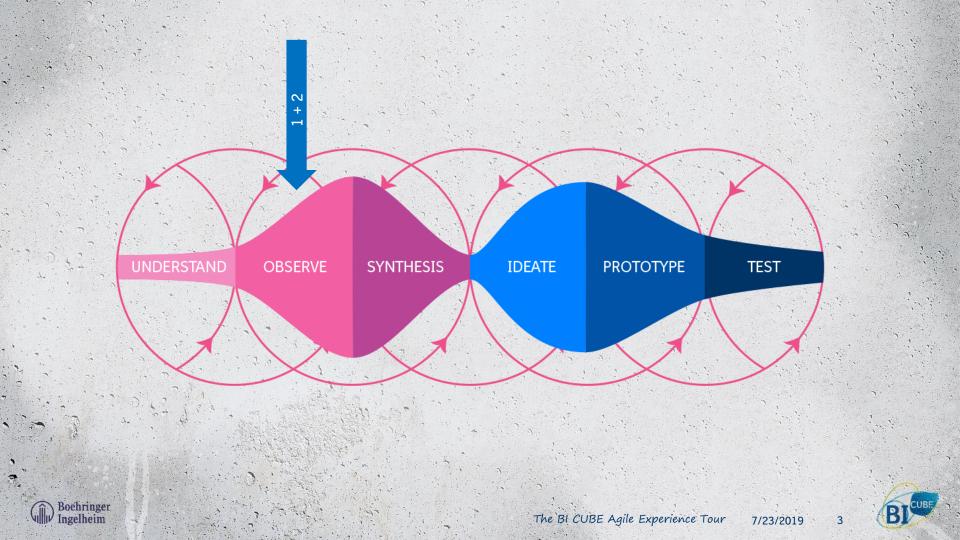
#### Draw 3 mins

Sketch your idea here!





2



Your NEW Mission: Design the ideal EFSPI home page for your partner. Start by gaining <u>empathy</u>. Find out what s/he needs. What will make him/her love this page and come back frequently?

Switch roles & repeat interview

#### 1 Interview

8 mins (2 sessions x 4 minutes each)

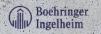
Notes from your first interview

2 Dig Deeper

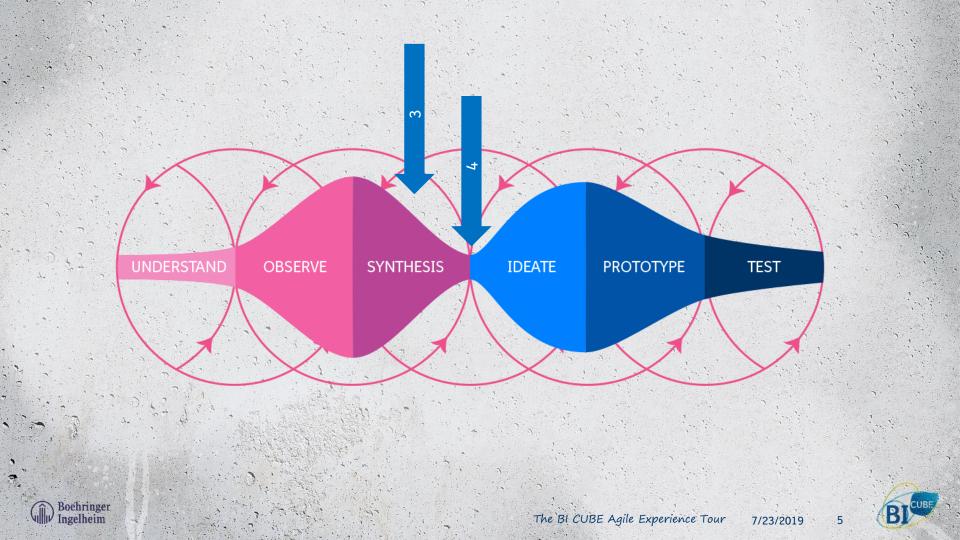
6 mins (2 sessions x 3 minutes each)

Notes from your second interview

Switch roles & repeat interview







### <u>Reframe</u> the problem

### 3 Capture Findings

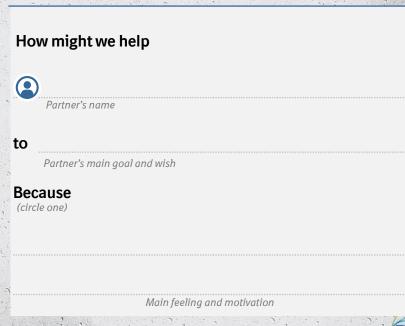
3 mins

 $\label{eq:Goals and Wishes: What is your partner interested in? Use verbs.$ 

#### Insights:

New learnings about your partner's feeling and motivations. What's something you see about your partner's experience that maybe s/he doesn't see?

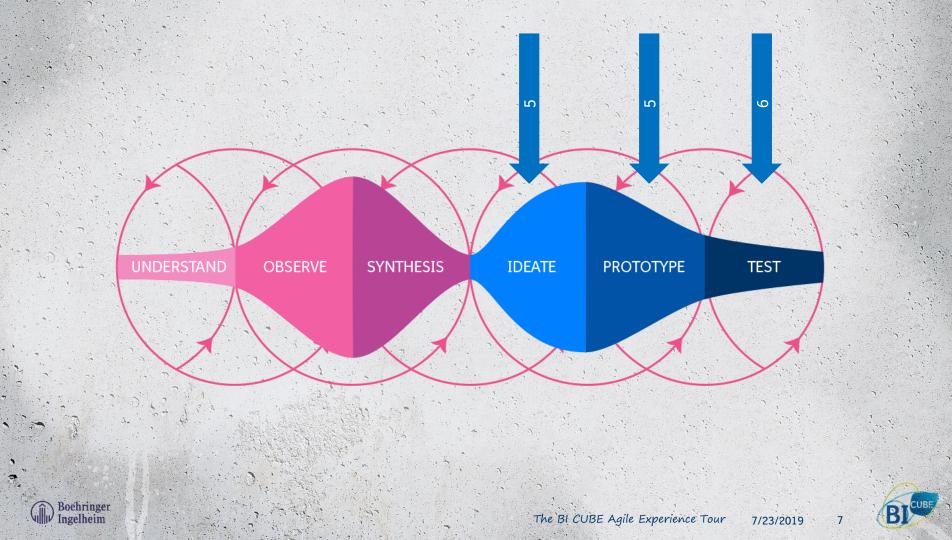
#### 4 Formulate the "How Might We" Question 3 mins








7/23/2019



# Ideate: Generate alternatives to be tested.

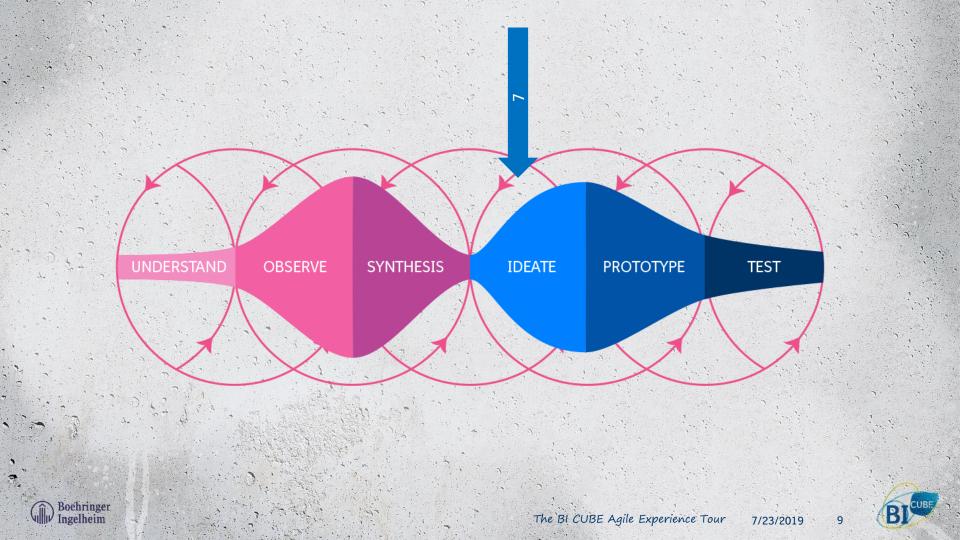
#### 5 Sketch At Least 5 Radical Ways to Meet your User's Needs

5 mins









### <u>Iterate</u> based on feedback

### 7 Reflect & Generated a New Solution

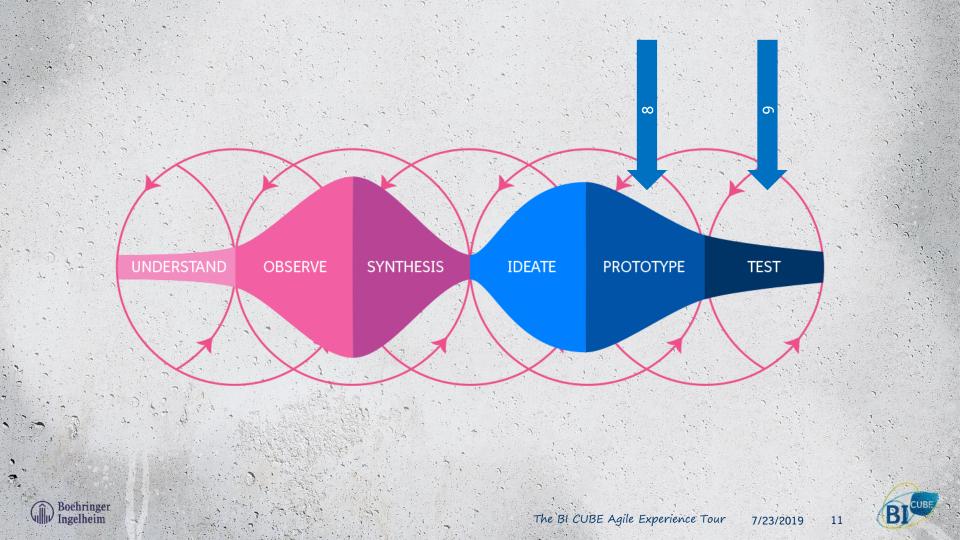
3 mins

Sketch your big idea, note details if necessary!



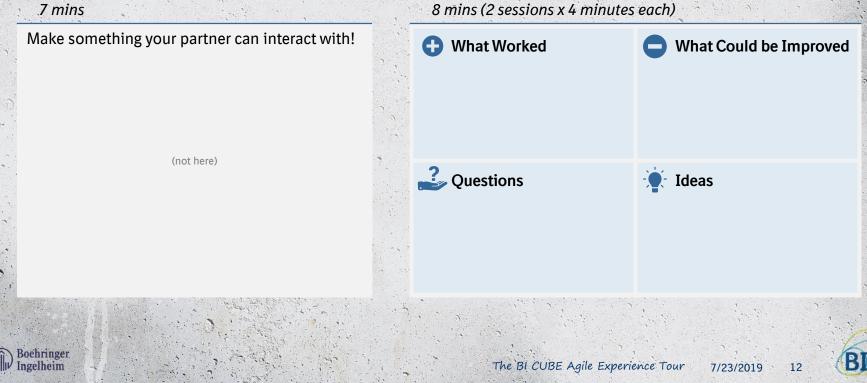









### 8 Build your Solution



9 Share your Solution and Get Feedback

# Now: Compare your user-centric prototype with your initial idea!







# Learnings and Insights

#### Make your notes here:

